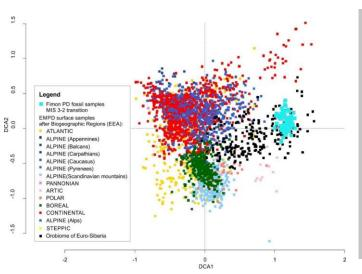
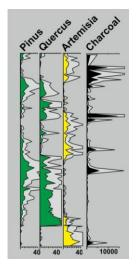
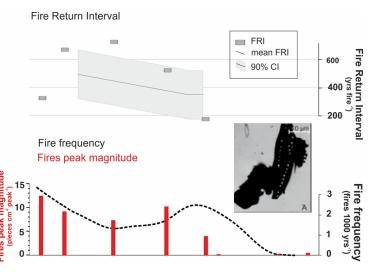


LO STUDIO MICROBOTANICO E LE SUE APPLICAZIONI NELLA RICOSTRUZIONE DEGLI AMBIENTI DEL PASSATO









Federica Badino

C.N.R. – Istituto di Geologia Ambientale e Geoingegneria


Laboratorio di Palinologia e Paleoecologia, Milano https://palinologia.disat.unimib.it



- Proxy data
- History and development of Quaternary pollen analysis
- Natural archives and on-site vs off-site contexts
- Coring tecniques, pollen samples preparation and identification
- Palaeoecological analysis and data processing techniques
- Examples from published studies



Paleoclimatologists and palaeoecologists gather proxy data from natural recorders of climate variability



https://www.ncei.noaa.gov/news/what-are-proxy-data



PALYNOLOGY: The study of pollen grains (produced by seed plants, angiosperms and gymnosperms) and spores (prouced by pteridophytes, bryophytes, fungi...), algae and microcharcoal.

The pollen grain is a container which houses the male gametophyte generation.

Both pollen and spores require dispersal in space.

One aspect of palynology is the study of fossil pollen grains...








Pollen that has been carried by the wind gets 'stuck' on the surface of the lake, and gets deposited with the rest of the sediment at the bottom of the lake.

The beginnings of pollen analysis (



100 years ago, Lennart von Post first used pollen analysis to reconstruct past ecosystems



Vegetation History and Archaeobotany (2018) 27:271–309 https://doi.org/10.1007/s00334-017-0630-2

ORIGINAL ARTICLE



One hundred years of Quaternary pollen analysis 1916–2016

H. John B. Birks^{1,2} · Björn E. Berglund³

Received: 12 April 2017 / Accepted: 14 August 2017 / Published online: 29 October 2017 © Springer-Verlag GmbH Germany 2017

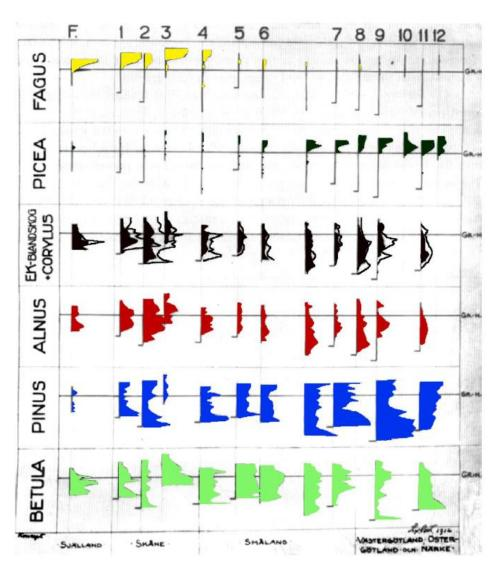
Abstract

We review the history of Quaternary pollen analysis from 1916 to the present-day, with particular emphasis on methodological and conceptual developments and on the early pioneers of the subject. The history is divided into three phases—the pioneer phase 1916–1950, the building phase 1951–1973, and the mature phase 1974–present-day. We also explore relevant studies prior to Lennart von Post's seminal lecture in 1916 in Kristiania (Oslo) in an attempt to trace how the idea of Quaternary pollen analysis with quantitative pollen counting and stratigraphical pollen diagrams developed.

 $\textbf{Keywords} \ \ Concepts \cdot History \cdot Methods \cdot Palaeoclimatology \cdot Pioneers \cdot Pollen-representation \ studies \cdot Quaternary \ geology \cdot Taphonomy$

His 'time-space' diagram demonstrated the potential of pollen analysis as a means of reconstructing past vegetation patterns in both time and space.

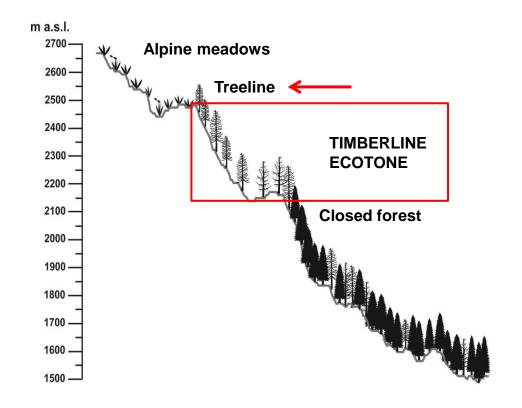
Post's scientific motto: "think horizontally, work vertically"



Reconstructing time-space ecosystem dynamics (







TIMBERLINE ECOTONE: the transition zone between closed forest and the most advanced individuals of the forest-forming tree species (*Holtmeier 2009*).

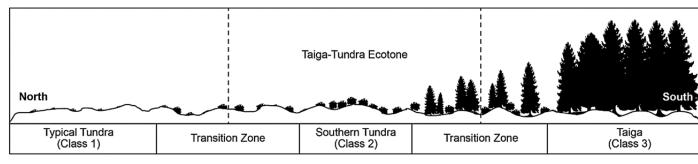


Fig. 3. Schematic illustration of the distinguished classes.


The taiga-tundra ecotone extends over 13.400 km around the northern hemisphere and marks the transition zone between taiga and tundra. This boundary, which separates two biomes, tundra and taiga, corresponds more to a transition zone than as a distinct edge.


Walther et al. 2019

The international 'explosion' of pollen analysis (



In 1950 a major advance occurred with the publication by Knut Fægri and Johs Iversen of their "Textbook of Pollen Analysis" which provided the foundations for pollen analysis as a botanical and ecological tool for studying past dynamics of biota and biotic systems.

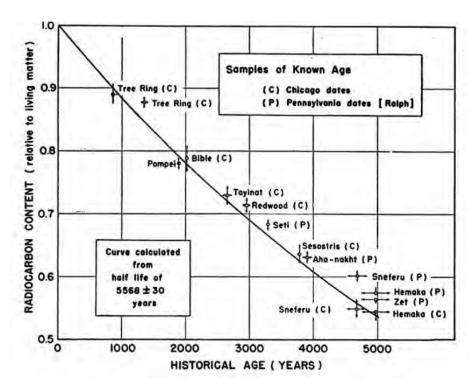




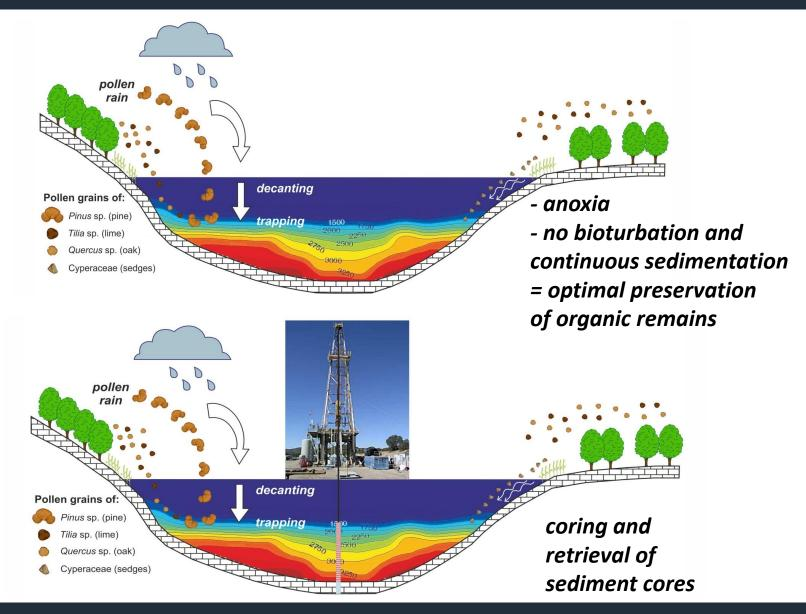
Radiocarbon dating and absolute pollen analysis (



- ✓ The development of radiocarbon dating by Libby in the early 1950s provided a means of deriving an absolute chronology for events in the late-glacial and Holocene.
- ✓ Radiocarbon dating freed pollen analysis from being a relative chronological tool and allowed the temporal and spatial patterns in pollen stratigraphies to be compared rigorously
- ✓ In the last 30 yrs developments in radiocarbon dating, particularly the use of accelerator mass spectrometry (AMS), allow the dating of very small amounts of material and deriving robust age-sediment depth models



Libby's "Curve of Knowns" compared the known age of historical artifacts with their age as determined by radiocarbon dating. The agreement between the two, within a small margin of error, demonstrated the accuracy of the technique. This version was presented by Libby during his Nobel Lecture in 1960; an earlier version appeared in 1949.



Coring and sampling tecniques (





A) and B) Undisturbed peat and lake sediments corers (russian corer); C) coring through the deposits of the Lolair lake (Aosta valley); D) core from lake deposits obtained with a russian corer.



Coring and sampling tecniques ()








- A) Deep continuous corings with scientific purposes (idraulic extrusion and specific feed).
- B) and C) Cores of lacustrine and glaciolacustrine sediments obtained with the core drilling equipment.





Coring and sampling tecniques





KOH 10%

CAND FRINA

TO THE STATE OF THE



KOH 10%

HCI + HF

Pollen samples





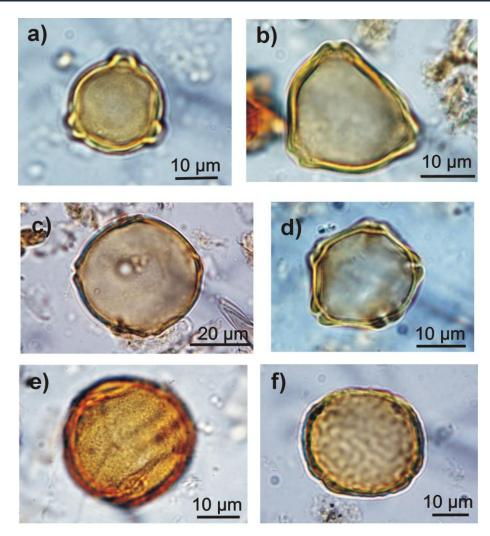
Sieving (250 micron)

Light microscope (X400, X630, X1000 magnifications)

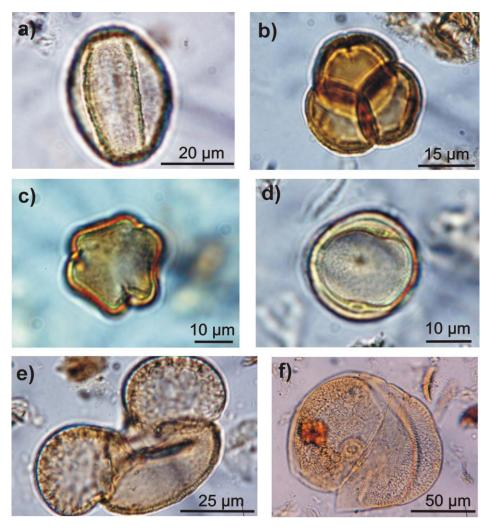


Microbotanical identification (





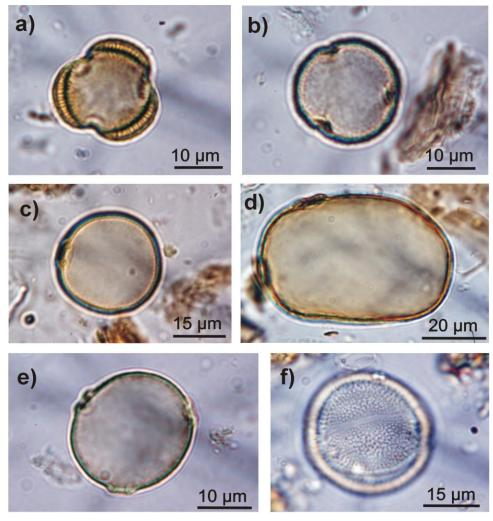
a) Betula sp.; b) Corylus avellana; c) Carpinus betulus; d) Alnus tipo glutinosa; e) Fagus sylvatica; f) Ulmus sp.



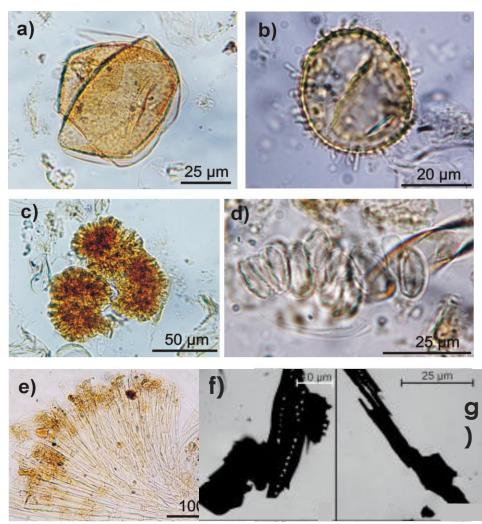
a) Quercus sp. cad.; b) Ericaceae; c) Vitis vinifera; d) Vitis vinifera; e) Pinus tipo sylvestris/;mugo; f) Picea sp.

Microbotanical identification (





a) Artemisia sp.; b) Rumex acetosa type; c) Gramineae; d) Secale cereale; e) Cannabis/Humulus sp.; f) Mentha type

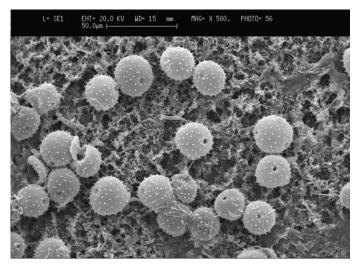



a) Equisetum sp.; b) Nympheae; c) Botryococcus sp.; d) Scenedesmus sp.; e) Gleotrichya sp.; f) and g) wood charcoal.

Modified from Furlanetto, 2013

Microbotanical identification (











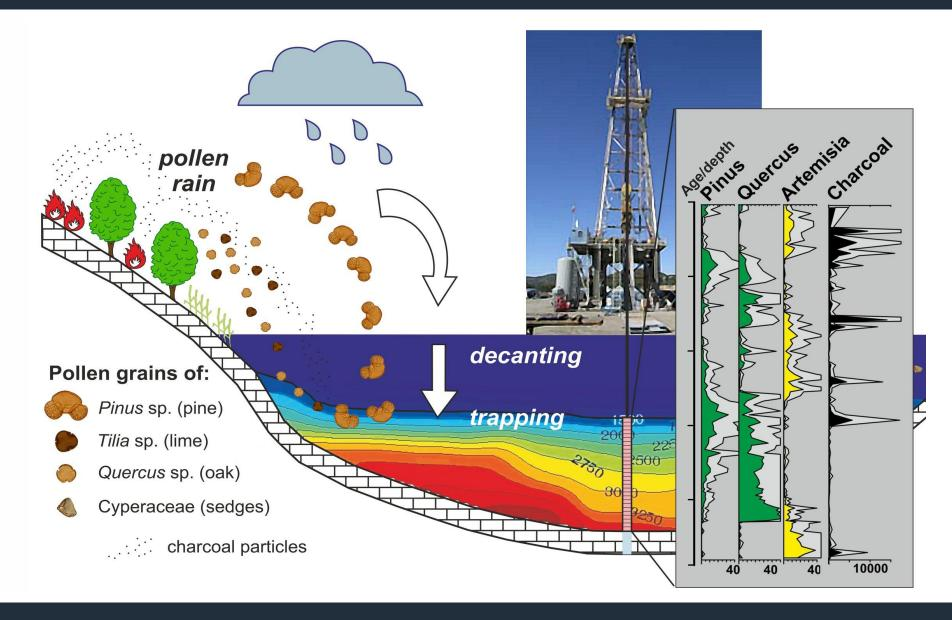
Campanula barbata







Helianthemum oelandicum subsp. italicum




Pollen depositional contexts







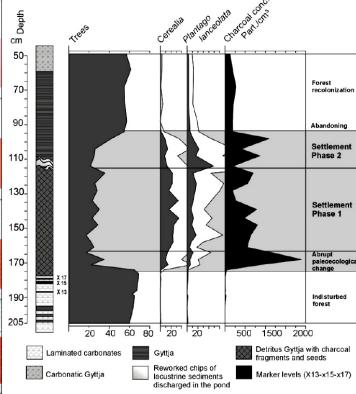






Bronze Age - Lucone, Polpenazze del Garda (Brescia, Northern Italy)

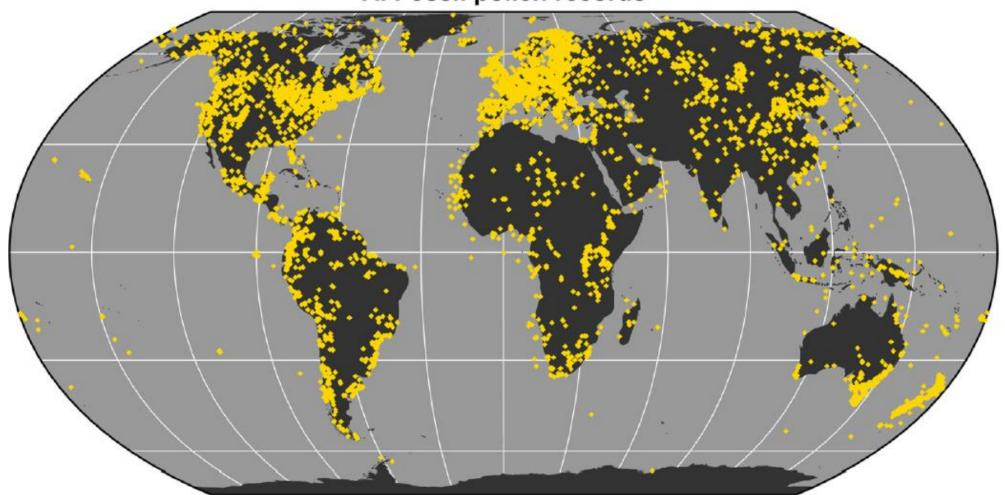
Lucone D - trench 2, pond adjacent to the settlement (50-205 cm depth) Selected % pollen diagram and charcoal concentration



Badino et al., 2011







Compilation of existing fossil records from the Neotoma Paleoecology Database (Williams et al., 2018)